

## SBI Group's Customer Value

#### Customer Satisfaction Assessment of Financial Services Business Companies (As of June 30, 2023)



≤SBI証券 [SBI SECURITIES] **Online Securities** Customer Satisfaction Ranking

st

2023 ORICON Customer Satisfaction® Survey No.1 in Online Securities



SBI Sumíshín Net Bank Banking Industry Customer Satisfaction Ranking

住信SBIネット銀行

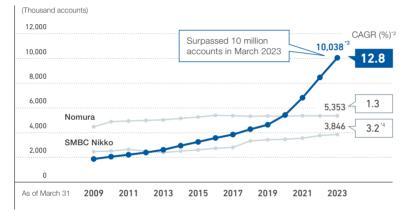
st

The Second Report of 2022 JCSI (Japanese Customer Satisfaction Index) Ranked 1st

# 🕯 SBI損保 [SBI Insurance] Auto Insurance Premium Satisfaction Ranking st

2023 ORICON Customer Satisfaction® Survey No.1 in Auto Insurance Premiums

## Number of Accounts of the SBI Group and Two Major Face-to-face Securities Companies\*1



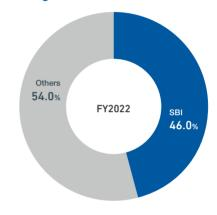
\*1 As of March 31, 2017, Daiwa Securities' number of accounts totaled 3,886 thousand accounts. Daiwa Securities has not disclosed its figures beyond April 30, 2017

\*2 March 2009 to March 2023

\*3 Includes (1) SBI NEOMOBILE SECURITIES' accounts (from April 2019); (2) SBI Neotrade Securities' accounts (from October 2020); (3) FOLIO's accounts (from September 2021). \*4 Merged with SMBC Friend Securities in January 2018

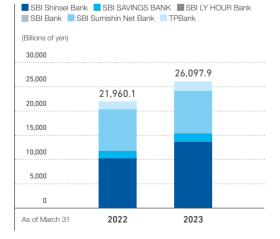
Sources: Each company's published information

## Share of Individual Stock **Trading Value**



Note 1: Includes SBI Neotrade Securities' values Note 2: Shares are calculated by dividing each company's individual stock trading value or individual margin trading value by the total individual stock trading value or individual margin trading value of the TSE and NSE, including the ETF and REIT trading values, respectively Sources: Tokyo Stock Exchange statistics: each company's published information

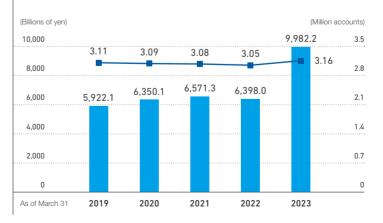
## **Total Assets of the Banking Segment** in the SBI Group



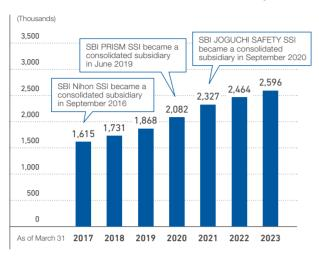
Note 1: Figures of domestic banks are consolidated/JGAAP, other overseas banks are based on each respective country's GAAP accounting Note 2: The conversion rate is calculated at the end of March each year

## **Number of Accounts and Deposits** at SBI Shinsei Bank

Total amount of deposits (Left) Number of accounts (Right)



Note: Number of accounts excludes corporate accounts



#### Number of Contracts in SBI Insurance Group

Note: Simple sum of the number of contracts of SBI Insurance, SBI Life Insurance, SBI IKIIKI SSI, SBI Nihon SSI, SBI Resta SSI, SBI PRISM SSI and SBI JOGUCHI SAFETY SSI

#### SBI Group's Assets Under Management



Note 1: Calculated using the exchange rate as of the end of March each year Note 2: Amounts are rounded to the nearest ¥100 million Note 3: "Private equity, etc." includes neither cash nor commitment amount to be paid in

Note 4: Assets of each asset management company (SBI Global Asset Management Group, Rheos Capital Works and SBI Okasan Asset Management) are recorded in both investment trusts and investment advisory, respectively, so there are some overlapping amounts

Note 5: Figures of each asset management company include publicly offered investment trusts. publicly offered bond investment trusts and privately offered investment trusts

## **Investment Performance by SBI Investment**

#### **Overall Number of Crypto-assets** Handled in Crypto-asset Business



**Number of Countries in which 5-ALA Cancer Diagnostic Agent** is Sold



## Number of Domestic Stores that Offer Health Foods Containing 5-ALA

